



## OMNI™+ REGISTER DISPLAY





Segment Test View

**Totalizer View** 





Notification View

Flow Rate View

#### Conformance to Standards

The OMNI+ T² meter meets and far exceeds the most recent revision of AWWA Standard C701 class II standards. Each meter is performance tested to ensure compliance. All OMNI meters are NSF/ANSI Standard 61, Annex F and G approved.

# **OMNI+ Turbo (T<sup>2</sup>) Water Meter**

1-1/2", 2", 3", 4", 6", 8" and 10"

The OMNI™+ T² meter operation is based on advanced Floating Ball Technology (FBT).

### Performance

The patented measurement principles of the OMNI+ T² meter ensure greater accuracy, expanded accuracy range and longer service life than any other comparable class meter. The OMNI+ T² meter has no restrictions on sustained flow rates within its continuous range. The floating ball measurement technology allows installation in any orientation and flows up to maximum rated capacity without undue wear or accuracy degradation.

### Construction

The OMNI+ T² meter consists of two basic assemblies; the maincase and the measuring chamber. The measuring chamber assembly includes the "floating ball" impeller with a coated titanium shaft, hybrid axial bearings, integral flow straightener and an all electronic programmable register with protective bonnet. The maincase is made from industry proven Ductile Iron with an approved NSF epoxy coating. Maincase features are; easily removable measuring chamber, unique chamber seal to the maincase using a high pressure o-ring, testing port and a convenient integral strainer.

## **OMNI+ Electronic Register**

The OMNI+ electronic register is hermetically sealed with an electronic pickup containing no mechanical gearing. The OMNI+ register features a programmable totalizer registration, an optional digital pulse signal, AMI/ AMR reading digits, and a resettable test totalizer. The large, easy-to-read LCD also displays both forward and reverse flow directions. The OMNI+ tamper-proof security cover can be positioned in any of 270 degrees of rotation, with indexing points at each of the 90-degree customary register viewing positions.

### **Magnetic Drive**

Meter registration is achieved by utilizing a fully magnetic pickup system. This is accomplished by the magnetic actions of the embedded rotor magnets and the ultra sensitive register pickup probe. The only moving component in water is the "floating ball" impeller.

#### **Measuring Element**

The hydro-dynamically balanced impeller floats between the bearings. The Floating Ball Technology (FBT) allows the measuring element to operate virtually without friction or wear, thus creating the extended upper and lower flow ranges capable on only the OMNI+  $T^2$  meter.



## **OMNI+ Turbo (T2) Water Meter**

1-1/2", 2", 3", 4", 6", 8" and 10"

### Strainer

The OMNI+  $T^2$  with the AWWA compliant "V" shaped strainer uses a stainless steel screen along with Floating Ball Technology (FBT). This creates a design that greatly improves accuracy, even in difficult settings. A removable strainer cover permits easy access to the screen for routine maintenance.

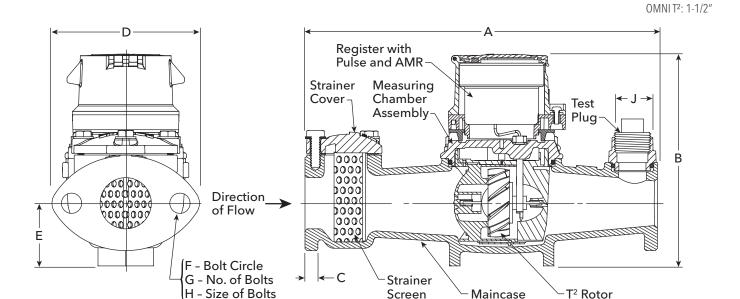
## **AMR/AMI Systems**

Meters and Electronic Registers are compatible with current Sensus AMR/AMI systems and other AMI communication systems that use the Sensus UI1203 protocol.

#### Maintenance

The OMNI+ T² meter is designed for easy maintenance. Should any maintenance be required, the measuring chamber and/ or strainer cover can be removed independently. Replacement parts or complete measuring chambers are available for repairs. OMNI+ T² replacement measuring chambers may also be utilized to upgrade some third-party meters to achieve increased accuracy and extended service life.

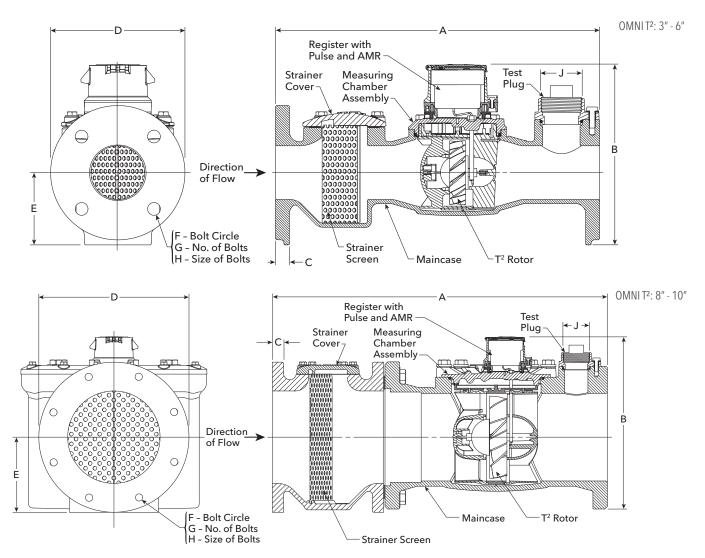
OMNI T2: 2"



Register with Pulse and AMR Measuring Strainer Chamber Cover Test Assembly Plug В 0000 0000 0000 0000 боофоод Direction 0000 of Flow 0000 000@000 loood 0000 Ε F - Bolt Circle C G - No. of Bolts Strainer H - Size of Bolts T<sup>2</sup> Rotor Screen Maincase

# **OMNI+ Turbo (T²) Water Meter**

1-1/2", 2", 3", 4", 6", 8" and 10"



## **DIMENSIONS AND NET WEIGHTS**

Meter and Pipe Size			Connections	А	В	С	D	Е	F	G	Н	J	Net Weight	Shipping Weight
1-1/2" DN 40mm	1.25 gpm .28 m³/hr	200 gpm 45 m³/hr	Flanged	13" 330mm	7-7/8" 200mm	15/16" 24mm	5-7/16" 138mm	2-5/16" 59mm	4" 102mm	2	5/8" 16mm	1" 25mm	18.8 lbs. 8.53 kg.	22.5 lbs. 10.2 kg.
2" DN 50mm	1.5 gpm .34 m³/hr	250 gpm 57 m³/hr	Flanged	17" 432mm	7-7/8" 200mm	1" 25mm	5-3/4" 146mm	2-5/16" 59mm	4-1/2" 114mm	2	3/4" 19mm	1-1/2" 38mm	27.4 lbs. 12.4 kg.	34.5 lbs. 15.6 kg.
2" w/o Strainer DN 50mm	1.5 gpm .34 m³/hr	250 gpm 57 m³/hr	Flanged	10" 254mm	7-7/8" 200mm	1" 25mm	5-3/4" 146mm	2-5/16" 59mm	4-1/2" 114mm	2	3/4" 19mm	N/A	17.4 lbs. 7.9 kg.	24.5 lbs. 11.1 kg.
3" DN 80mm	2.5 gpm .57 m³/hr	650 gpm 148 m³/hr	Flanged	19" 483mm	8-3/4" 225mm	3/4" 19mm	7-7/8" 200mm	4-1/8" 105mm	6" 153mm	4	5/8" 16mm	2" 51mm	48.5 lbs. 22.0 kg.	57.4 lbs. 26.0 kg.
4" DN 100mm	3.0 gpm .68 m³/hr	1250 gpm 284 m³/hr	Flanged	23" 584mm	11- 3/16" 284mm	15/16" 24mm	9-1/8" 232mm	4-3/4" 121mm	7-1/2" 191mm	8	5/8" 16mm	2" 51mm	67.9 lbs. 30.8 kg.	75.8 lbs. 34.4 kg.
6" DN 150mm	4 gpm .91 m³/hr	2500 gpm 568 m³/hr	Flanged	27" 686mm	13-1/4" 337mm	15/16" 24mm	11" 279mm	5-3/4" 146mm	9-1/2" 241mm	8	3/4" 19mm	2" 51mm	140 lbs. 63.5 kg.	165 lbs. 74.8 kg.
8" DN 200mm	5 gpm 1.1 m³/hr	3500 gpm 795 m³/hr	Flanged	30-1/8" 765mm	15" 381mm	11/16" 17mm	13-1/2" 343mm	6-3/4" 171mm	11-3/4" 298mm	8	3/4" 19mm	2" 51mm	471 lbs. 214 kg.	521 lbs. 236 kg.
10" DN 250mm	6 gpm 1.4 m³/hr	5500 gpm 1249 m³/hr	Flanged	41-1/8" 1045mm	19" 483mm	11/16" 17mm	16" 406mm	8-1/2" 216mm	14-1/4" 362mm	12	7/8" 22mm	2" 51mm	685 lbs. 311 kg.	745 lbs. 338 kg.

# **OMNI+ Turbo (T²) Water Meter**

1-1/2", 2", 3", 4", 6", 8" and 10"

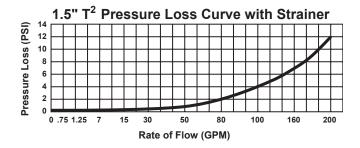
## SPECIFICATIONS

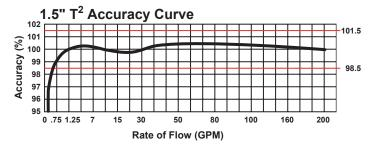
Service	Measurement of potable and reclaim water. Storage temperature: -22F (-30C) to 155F (68.3C)	Operating temperatures: Air: -22F (-30C) to 150F (65.6C) Water: 33F (0.6C) to 80F (26.7)						
Operating Range (100% ± 1.5%)	1-1/2": 1.25 - 200 GPM (0.28 - 45 m³/hr) 2": 1.5 - 250 GPM (0.34 - 57 m³/hr) 3": 2.5 - 650 GPM (0.57 - 148 m³/hr) 4": 3 - 1250 GPM (0.68 - 284 m³/hr)	6": 4 - 2500 GPM (0.91 - 568 m³/hr) 8": 5 - 3500 GPM (1.1 - 795 m³/hr) 10": 6 - 5500 GPM (1.4 - 1249 m³/hr)						
Low flow (95% - 101.5%)	1-1/2": 0.75 GPM (0.17 m³/hr) 2": 1.0 GPM (0.23 m3/hr) 3": 1.5 GPM (0.34 m³/hr) 4": 2.0 GPM (0.45 m³/hr)	6": 2.5 GPM (0.57 m³/hr) 8": 4 GPM (0.91 m³/hr) 10": 5 GPM (1.1 m³/hr)						
Maximum Continuous Operation	1-1/2": 160 GPM (36 m³/hr) 2": 200 GPM (45 m³/hr) 3": 500 GPM (114 m³/hr) 4": 1000 GPM (227 m³/hr)	6": 2000 GPM (454 m³/hr) 8": 3500 GPM (795 m³/hr) 10": 5500 GPM (1249 m³/hr)						
Maximum Intermittent Operation	1-1/2": 200 GPM (45 m³/hr) 2": 250 GPM (57 m³/hr) 3": 650 GPM (148 m³/hr) 4": 1250 GPM (284 m³/hr)	6": 2500 GPM (568 m³/hr) 8": 4700 GPM (1067 m³/hr) 10": 7000 GPM (1590 m³/hr)						
Pressure Loss	1-1/2": 6.9 psi @ 160 GPM (0.48 bar @ 36 m3/hr) 2": 7.0 psi @ 200 GPM (0.48 bar @ 45 m³/hr) 3": 5.1 psi @ 500 GPM (0.35 bar @ 114 m³/hr) 4": 8.7 psi @ 1000 GPM (0.60 bar @ 227 m³/hr)	6": 8.2 psi @ 2000 GPM (0.57 bar @ 454 m³/hr) 8": 5.1 psi @ 3500 GPM (0.35 bar @ 795 m³/hr) 10": 7.2 psi @ 5500 GPM (0.50 bar @ 1249 m³/hr)						
Maximum Operating Pressure	200 PSI (13.8 bar)							
Flange Connections	U.S. ANSI B16.1 / AWWA Class 125							
Test Ports	NPT							
Register	Fully electronic sealed register with programmable registration (Gal. /Cu.Ft./ Cu. Mtr. / Imp. Gal. / Acre Ft.)	Programmable AMR/AMI reading and pulse outputs Guaranteed 10-year battery life						
NSF Approved Materials	Maincase: Coated Ductile Iron Measuring Chamber: Thermoplastic Rotor "Floating Ball": Thermoplastic Radial Bearings: Hybrid Thermoplastic Thrust Bearings: Sapphire/Ceramic Jewel	Magnets: Ceramic Strainer Screen: Stainless Steel Strainer Cover: Coated Ductile Iron Test Plug: Stainless Steel						

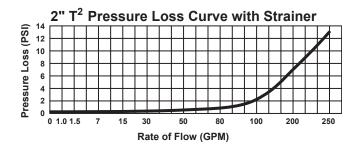
## **OMNI+ Turbo (T2) Water Meter**

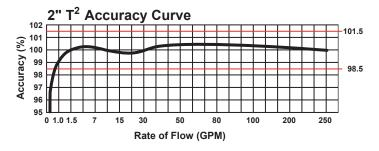
1-1/2", 2", 3", 4", 6", 8" and 10"

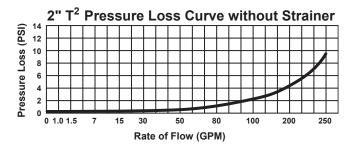
### **Headloss Curves**

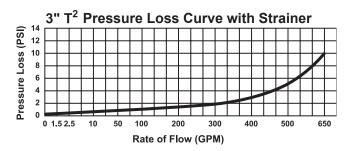


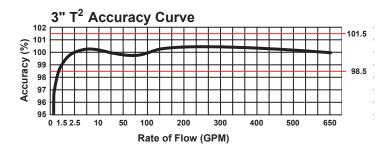


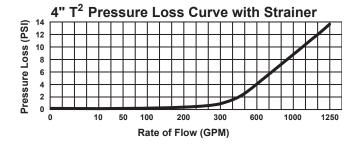


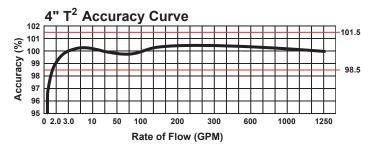












## **OMNI+ Turbo (T2) Water Meter**

1-1/2", 2", 3", 4", 6", 8" and 10"

## **Headloss Curves**

